**Exam** : **HP0-Y39** 

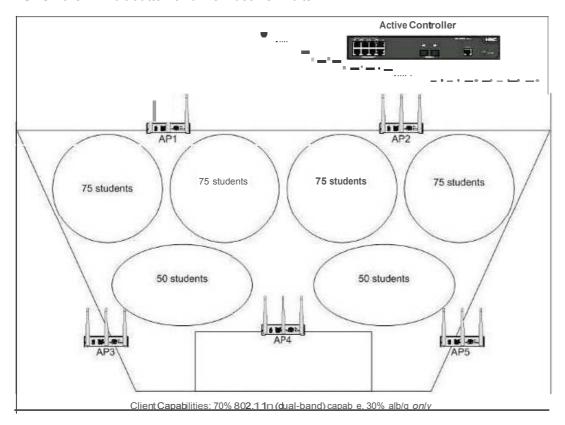
Title : Managing &

**Troubleshooting Enterprise** 

Wireless Networks

Version: Demo

### ICiick the Exhibit button and view both exhibits.



#### h:h1b,t 2 Activa contralkn conft:auration

```
• version 520, Release 3111
          sysnameHf'
domai-1 default enable sydem
        telnet server emble
poff secudy emble
pollallrap sEfverdown
MprMMgement192.169.0.101 sbt 0
            wlon coori.ryocode US
      domails) Stetn
acceu-wm tisable
state adive
idecut dsat:E
seffeervice-UII dsable
        local-user admin
paeswold sle admin
euthorizationatbi00te level 3
seNce-type tclnet
    wbY nm
doll Ite my,dat0fyr.Jte 61224
dottle supportedf te
dottlb supportedf te 5.511
0011gMtoyrote125.511
0014gMtoyrote125.511
JAA<!;)[]).u
    sidHP_Ope cces
mdWl.AN.£SS 0
he
security-ie t$n
service-terfl)al:eenable
    intefaceNULLO

IntesfaceVlarrinterfacel
ippeddies3 192. 1 69.0.100 255.255.255.0

#
  ipeddieS3 192. 1 69.0.100 255.255.255.0
#
inles/cee Villin interflice2
ipeddeS3 192 169.1.100 255.255.255.0
intedoce Gigobitf themet1/0!1
porti-type b tank
oort trunk oermit vlan

if Mr.eu.l/IAN-ESSO
portfisi. L/ye.h/bfd
J.XIII.h/brd Van 1. rtogged
portsecll'!9port-mode psk
portsecll'!9port-mode psk
portsecll'!9port-mode psk
portsecll'!9pres/brackke v.pass-phrase simple
Ay-G816FBUOF, Rilko YEWN/IIKT
portector in price and acceptance of the property of the prope
serial-id 21980IAOAL9099G00464
radio ol service-tempi-tale 1
radio 2
service-tempiate 1
radio enabDe
    oMan ap AP5 mode 1WA2620E-AGN
seriahid 219801AOAL9099G00465
rodio 12
sell/fice.(empiato 1
rodio 2
service-templote 1
r(bioeMble
    dhcp et"'dbe
    ioroute-:Mtie 0.0.0.0 0.00.0 192. 168.0.200
  lotdxmlconf oution
    urer nterlaceaUM 0 urer-
intelfacevt.J/ 0 4
authenlication-mode scheme
user privilege 'evell 3
  r urn
```

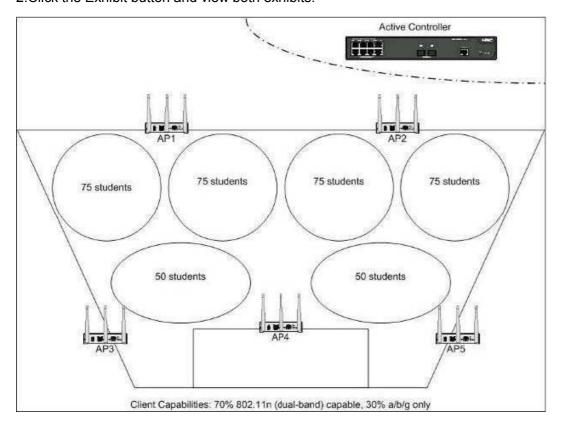
A university media course uses an auditorium that seats 400 students. Students are experiencing slow network performance, and some clients are having difficulty connecting to the wireless network. The IT staff installed wireless access points (APs) over a year ago. Previous classes, consisting of 200 students had no problems. Based on the exhibits, what is a solution to optimize performance for all students?

A. Enable radio 1 on all APs.

- B. Add service-template1 to all 2.4Ghz radios.
- C. Remove service-template1 from all 5Ghz radios.
- D. Set cipher-suite to ccmp for service-template1.

#### Answer: A

2. Click the Exhibit button and view both exhibits.



```
E>tibit 2 -AcWe cxontloller
    version5.20,Releare3111
    sysnameHP
    domain defU
   tehet sewer enatie
    pott4ecurity cn bte
   portal flap telver-dO't\ln
\# oapmanagement-ip 192.1 &8.0.101 slot 0 \# wlanCOU'ltfy-code.US \# vlan 1
   wlan2
# domain system
access-limd:sable
state active
<|le c1Adsa
self tewice-1.11 disable
#
 #dhcp serve1iP'poolIO
network 192.168.0.0 mosk255.255.255.0
gaeway-list192.1158.0.200
option 43 hex 80011100001C0/>.800 60
 #dhcp server ip-pooll 1
network 192.168. U mask 255.255.255.0
gaeway-st192.168
option 43 hex 80011100001C0/>.800 60
 user-grol4) tyUem
# local se1
password;ii'II)le admin
authorization t1
secvice|pe tellnet
#
 # wlanum dot11a mandatory-rate 612 24 dot110 "pp0 Hed-rote9 18 36 4854 dot11 b mendator)"rate 1 2 dot11 b SIPP-0<a href="https://doi.org/10.100/10.100/10.100/10.100/10.100/10.100/10.100/10.100/10.100/10.100/10.100/10.100/10.100/10.100/10.100/10.100/10.100/10.100/10.100/10.100/10.100/10.100/10.100/10.100/10.100/10.100/10.100/10.100/10.100/10.100/10.100/10.100/10.100/10.100/10.100/10.100/10.100/10.100/10.100/10.100/10.100/10.100/10.100/10.100/10.100/10.100/10.100/10.100/10.100/10.100/10.100/10.100/10.100/10.100/10.100/10.100/10.100/10.100/10.100/10.100/10.100/10.100/10.100/10.100/10.100/10.100/10.100/10.100/10.100/10.100/10.100/10.100/10.100/10.100/10.100/10.100/10.100/10.100/10.100/10.100/10.100/10.100/10.100/10.100/10.100/10.100/10.100/10.100/10.100/10.100/10.100/10.100/10.100/10.100/10.100/10.100/10.100/10.100/10.100/10.100/10.100/10.100/10.100/10.100/10.100/10.100/10.100/10.100/10.100/10.100/10.100/10.100/10.100/10.100/10.100/10.100/10.100/10.100/10.100/10.100/10.100/10.100/10.100/10.100/10.100/10.100/10.100/10.100/10.100/10.100/10.100/10.100/10.100/10.100/10.100/10.100/10.100/10.100/10.100/10.100/10.100/10.100/10.100/10.100/10.100/10.100/10.100/10.100/10.100/10.100/10.100/10.100/10.100/10.100/10.100/10.100/10.100/10.100/10.100/10.100/10.100/10.100/10.100/10.100/10.100/10.100/10.100/10.100/10.100/10.100/10.100/10.100/10.100/10.100/10.100/10.100/10.100/10.100/10.100/10.100/10.100/10.100/10.100/10.100/10.100/10.100/10.100/10.100/10.100/10.100/10.100/10.100/10.100/10.100/10.100/10.100/10.100/10.100/10.100/10.100/10.100/10.100/10.100/10.100/10.100/10.100/10.100/10.100/10.100/10.100/10.100/10.100/10.100/10.100/10.100/10.100/10.100/10.100/10.100/10.100/10.100/10.100/10.100/10.100/10.100/10.100/10.100/10.100/10.100/10.100/10.100/10.100/10.100/10.100/10.100/10.100/10.100/10.100/10.100/10.100/10.100/10.100/10.100/10.100/10.100/10.100/10.100/10.100/10.100/10.100/10.100/10.100/10.100/10.100/10.100/10.100/10.100/10.100/10.100/10.100/10.100/10.100/10.100/10.100/10.100/10.100/10.100/10.100/10.100/10.100/10.100/10.100/10.10
      #
v.Aanservice-template 1 crypto
      v.Aansa vice-template 1 of said HP Openaccess tind \1/L\( \text{M}\).£SS \( \text{O}\) ciphe :suite caop. seoori)lie rsn service-tempfale enable #
      interfoce NULLO
      # interfaceVlan interface1 ip addtess 192.1&8.0.100 255255255.0 #
    # interface\Aarinterface2 ip addtess 192.1&8.1.100255.255255.0
    # inlelface Giga Ethemet
       port link twe tounlk
poft truri< penrit vlan aD
#
    #
InleriaceWLANESSO
poll link-t] Plehybrid
port Tiblifd vtan 1 slittagged
portsecry portmode psk
portsecers portmode psk
portsecers preshared-key passphrasse le
Ay-G81c:rPsu0FxR16KqYE>IN7QkT
##
   # OAlanap API modelWA26211: AGN senal-id 219801AilA1.9099G00461 radio 1 tervice-template 1 radoenable ## wiio 2
       radoenable
radio 2
teiVice-template 1
ehamel&
m&c-power 10
radoenable
    # wlanap AP2modeii>/A26211':AGN serai-id 219801 AiiA1.9099G00462 ladio 1 telVice-template 1 lado enable - dio2 seNice-template 1 chamel 1 max power IO lado enable
    dhcpenable
 ;;, loute static 0.0.0.0 0.0.0.0 192.168.0.200 Ü
    bad xml-conflgU'ation
#
U$et-61 e•face aux O
use• ilterface vty 0 4
al.he,icat;;;n-mode scheme
user pW&tge level 3
#
```

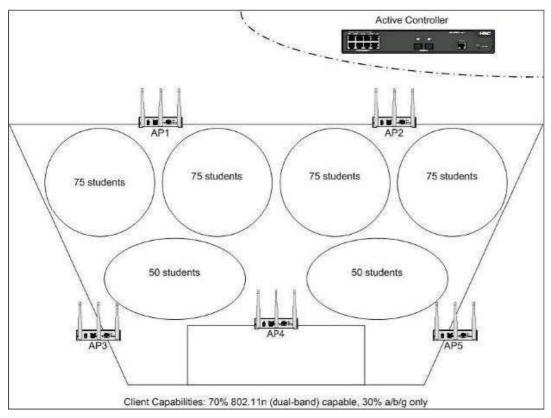
1etum

A university media course uses an auditorium that seats 400 students. Wireless access points (APs) are installed to provide access to the school's video servers. All clients show maximum signal strength, but some students are experiencing frequent interruptions of video playback. Based on the exhibits, what is a solution to optimize network throughput for all students.?

- A. setting maximum power on radio 1 on all APs
- B. setting mandatory data rates for 802.11a to 12
- C. changing the channel on radio 2 of AP5 to channel 6
- D. lowering the RTS threshold on all radios

Answer: C

3. Click the Exhibit button and view both exhibits.

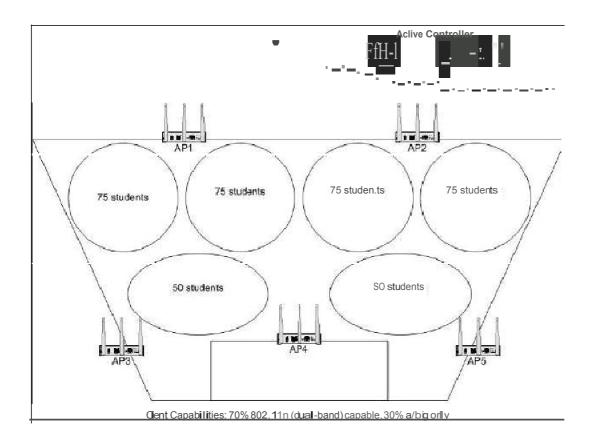


A university media course uses an auditorium that seats 400 students. Wireless access points (APs) are installed to provide access to the school's video servers. Some students are experiencing frequent interruptions to video playback while others have no issues. Based on the exhibits, what is a solution to optimize performance for all students?

- A. Set all radios to maximum power.
- B. Set all APs to the same channel.
- C. Enable load balancing of clients across APs.
- D. Increase the beacon interval.

Answer: C

4. Click the Exhibit button and view both exhibits.



```
Exhibit 2. Active controller
                                             ttl!let «V«
                            rort· nolity
• lttep.e«voeNie;. n
                          101 ** o
               "II.."\ I
"VbII:!
dCfMifl_t,)"10.u...
t<&dc._d,..lle
«o"! eo"
                      1.0 1
                        t.Y, k,0(>!0: ..-in, ;tw.
• Jihcoi ; ,
                            .,..JooHfM
;::itl11:Ml'ld<:t00> fC
                                                                                                                                                                                                f.t
                      Pilib's 2etilice-i:CM) hige''' cw lo
x and HP
bil'dW.ANCGG (I
o.ffl:,,,«,tc
                                eeo)
tte..,ccttm,boecn:oole
                              i " &ce V !eo, ie
b ...; || b(")t 1 $Z 1b S. U 1 0 0 2
                            OVIUN.Wp<="t":1:1":11

rottfiece\\'!.AH$SO

m'' | [he\w]...-brol

p) | h brd Vb\ 1 U\text{0}|\&dicd

p\' | ""."

p) | teea rn | (.\&)M) J\text{1} | 1"-ey

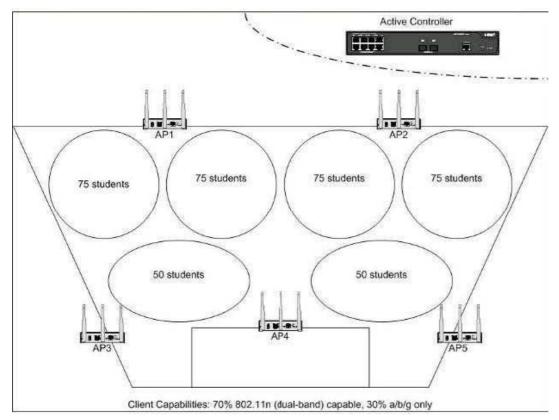
j\text{0}|\width{0}|\width xc...\width P.Gittl\:\width eH'C>Pt, .|)!\text{0}.::\width "Clrq:\width C'\width eH'C\width e
                            w\ro,...•API •••••looi\V'AU;XEAGN
                                01Jod0:> 1
                            || CNM:
,-,,W..-,,N..
|& i.)
| """".u.:*1041||-10,.I
                        | \( \) \( \) \( \) \( \) \( \) \( \) \( \) \( \) \( \) \( \) \( \) \( \) \( \) \( \) \( \) \( \) \( \) \( \) \( \) \( \) \( \) \( \) \( \) \( \) \( \) \( \) \( \) \( \) \( \) \( \) \( \) \( \) \( \) \( \) \( \) \( \) \( \) \( \) \( \) \( \) \( \) \( \) \( \) \( \) \( \) \( \) \( \) \( \) \( \) \( \) \( \) \( \) \( \) \( \) \( \) \( \) \( \) \( \) \( \) \( \) \( \) \( \) \( \) \( \) \( \) \( \) \( \) \( \) \( \) \( \) \( \) \( \) \( \) \( \) \( \) \( \) \( \) \( \) \( \) \( \) \( \) \( \) \( \) \( \) \( \) \( \) \( \) \( \) \( \) \( \) \( \) \( \) \( \) \( \) \( \) \( \) \( \) \( \) \( \) \( \) \( \) \( \) \( \) \( \) \( \) \( \) \( \) \( \) \( \) \( \) \( \) \( \) \( \) \( \) \( \) \( \) \( \) \( \) \( \) \( \) \( \) \( \) \( \) \( \) \( \) \( \) \( \) \( \) \( \) \( \) \( \) \( \) \( \) \( \) \( \) \( \) \( \) \( \) \( \) \( \) \( \) \( \) \( \) \( \) \( \) \( \) \( \) \( \) \( \) \( \) \( \) \( \) \( \) \( \) \( \) \( \) \( \) \( \) \( \) \( \) \( \) \( \) \( \) \( \) \( \) \( \) \( \) \( \) \( \) \( \) \( \) \( \) \( \) \( \) \( \) \( \) \( \) \( \) \( \) \( \) \( \) \( \) \( \) \( \) \( \) \( \) \( \) \( \) \( \) \( \) \( \) \( \) \( \) \( \) \( \) \( \) \( \) \( \) \( \) \( \) \( \) \( \) \( \) \( \) \( \) \( \) \( \) \( \) \( \) \( \) \( \) \( \) \( \) \( \) \( \) \( \) \( \) \( \) \( \) \( \) \( \) \( \) \( \) \( \) \( \) \( \) \( \) \( \) \( \) \( \) \( \) \( \) \( \) \( \) \( \) \( \) \( \) \( \) \( \) \( \) \( \) \( \) \( \) \( \) \( \) \( \) \( \) \( \) \( \) \( \) \( \) \( \) \( \) \( \) \( \) \( \) \( \) \( \) \( \) \( \) \( \) \( \) \( \) \( \) \( \) \( \) \( \) \( \) \( \) \( \) \( \) \( \) \( \) \( \) \( \) \( \) \( \) \( \) \( \) \( \) \( \) \( \) \( \) \( \) \( \) \( \) \( \) \( \) \( \) \( \) \( \) \( \) \( \) \( \) \( \) \( \) \( \) \( \) \( \) \( \) \( \) \( \) \( \) \( \) \( \) \( \) \( \) \( \) \( \) \( \) \( \) \( \) \( \) \( \) \( \) \( \) \( \) \( \) \( \) \( \) \( \) \( \) \( \) \( \) \( \) \( \) \( \) \( \) \( \) \( \) \( \) \( \) \( \) \( \) \( \) \( \) \( \) \( \) \( \) \( \) \( \
                      eoiH0210011 = SC00C40¢3
                      ei||C-P entle
| P" em-«eli0.0-0.0 0.0.00 1C||2 100-02::||0
```

A university media course uses an auditorium that seats 400 students. Wireless access points (APs) are installed to provide access to the school's video servers. Students running 802.11n clients are not seeing optimal bandwidth connection data rates. Based on the exhibits, what is a solution to optimize 802.11n data rates?

- A. Disable High Throughput (HT mode) on all radios.
- B. Disable RTS/CTS capability on non-802.11n client NICs.
- C. Configure Band Steering mode on radio 1 on all APs and radio 2 on AP3 and AP5.
- D. Configure Greenfield mode on radio1 on all APs and radio 2 on AP3 and AP5.

#### Answer: D

#### 5.Click the Exhibit button.



A customer is experiencing network performance issues with their wireless network. The customer decides to take corrective actions on their wireless active controller. Based on the exhibit, what will happen on the wireless network if the customer sent a 1200 byte packet from a wireless client associated to essid HP\_Openaccess? (Select two.)

- A. The wireless packet will be fragmented.
- B. The wireless packet will trigger RTS/CTS frames to be sent.
- C. The wireless packet will not be fragmented.
- D. The wireless packet will not trigger RTS/CTS frames to be sent.
- E. The access point will send more Beacon frames than if the default configuration had been left unchanged.

Answer: A,B

6.RF Manager has determined that a Rogue access point (AP) must be guarantined. The only sensor

within range is listed as busy. What happens?

- A. RF Manager reclassifies the new Rogue AP as banned so that it cannot connect on the wired side.
- B. RF Manager specifies that a quarantine is pending for the new Rogue AP until the sensor is no longer busy.
- C. The sensor stops quarantining one of the currently quarantined devices and starts quarantining the new Rogue AP.
- D. The sensor splits its time between blocking the currently quarantined devices and the new Rogue AP.

Answer: B

7. What is the risk of applying intrusion prevention to an access point (AP) listed as Indeterminate? A. RF Manager cannot determine whether the AP follows your Authorized WLAN policy. You might quarantine your own AP, which could frustrate users.

B. RF Manager has classified the AP as Indeterminate because you authorized it manually, but it does not follow your Authorized WLAN policy.

Quarantining your own AP could frustrate users.

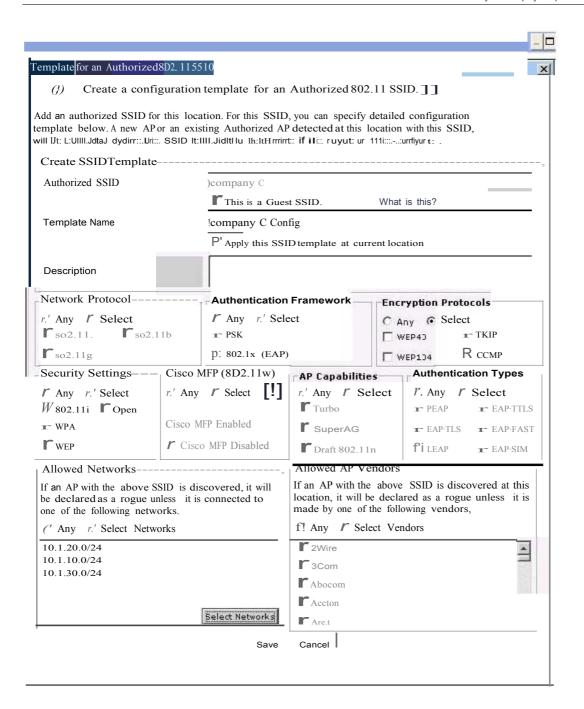
- C. RF Manager has classified the AP as Indeterminate because its signal is so low. Sensors will make themselves busy in quarantining an AP that is probably too far away to be a risk.
- D. RF Manager cannot determine whether the AP is connected to your system. You might quarantine another company's AP, which is illegal.


Answer: D

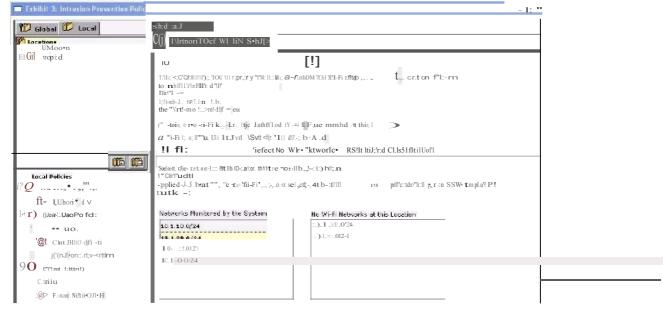
- 8. You set your country of operation and then apply the default Sensor Configuration Template settings to all sensors in RF Manager. How do your sensors handle channels that cannot be used legally in your country?
- A. The sensors scan these channels and detect threats, but they do not take action against the threats.
- B. The sensors scan these channels, detect threats, and take the action you have specified against any detected threats.
- C. The sensors scan these channels and prevent any authorized access points or clients from operating on these channels.
- D. The sensors do not scan these channels for threats.

Answer: A

9. Click the Exhibit button and view the three exhibits.







RF Manager and its sensors have detected an association between an Uncategorized Client and an access point (AP) that uses these settings:

SSID = Company C

Security = WPA2 with CCMP and 802.1X

The AP is detected while passing the client traffic on VLAN 20 (10.1.20.0/24). WiFi is permitted at this location. The exhibits show the Authorized SSID Template, other Authorized WLAN Policy settings, and the Intrusion Prevention Policy for the location.

What does RF Manager have its sensors do?

A. quarantine the AP only

B. quarantine the client only

C. take no action against either device D.

quarantine both the AP and the client

Answer: A

- 10. What are the requirements for deploying a sensor that is discovered by RF Manager with zero configuration? (Select two.)
- A. The sensor must operate in network detector (ND) mode.
- B. The sensor must be installed on the same VLAN as RF Manager.
- C. The network must be set up to assign the sensor IP settings through DHCP.
- D. The DNS server must map the WiFi-security-server to the RF Manager IP address.
- E. RF Manager and the sensor must both be at their default IP settings.

Answer: C,D

- 11. What is a potential risk of enabling the RSSI-based classification feature in an Authorized WLAN policy?
- A. RF Manager must rely exclusively on RSSI to detect the locations of harmful devices, instead of drawing on the findings of network detectors. This might make the prediction less accurate.
- B. Sensors might decide that they should not take action against a potentially harmful device because its RSSI is low and the device might still be a risk.
- C. RF Manager might classify your own access points (APs) as Rogue APs because their transmit power is too high and take action against them.
- D. RF Manager might classify legitimate access points (APs) owned by nearby companies as Rogue APs and take action against them.

Answer: D

- 12. Which action does RF Manager take to quarantine a client?
- A. It instructs the client's access point to place the client's traffic in a quarantine VLAN.
- B. It instructs a sensor to send a forced disassociation message to the client's access point (AP) so that the AP forces the client to disconnect.
- C. It instructs a sensor to send frames to interfere with the frames sent by the guarantined client.
- D. It adds the client's MAC address to the access point's MAC lockout list, thereby blocking the client's traffic.

Answer: C

- 13.By default, which roles do the RF Manager and its sensors perform in detecting Rogue access points (APs)?
- A. Sensors monitor wireless transmissions and RF Manager monitors wired transmissions. They combine the data to find APs that use your SSIDs but are not on your network.
- B. Sensors monitor wireless transmissions and RF Manager monitors wired transmissions. They combine the data to find unauthorized APs on your network.
- C. Sensors monitor wired and wireless transmissions so RF Manager can find unauthorized APs connected to your wired network.
- D. Sensors detect APs that use your SSIDs but are not on your Authorized AP list.

Answer: C

- 14.In sensor only (SO) mode, what does an HP sensor monitor?
- A. It monitors only one untagged VLAN as well as wireless signals.
- B. It monitors wireless signals, but does not monitor VLANs.
- C. It monitors multiple VLANs as well as wireless signals.
- D. It monitors multiple VLANs, but does not monitor wireless signals.

Answer: A

- 15.A customer reports the performance of their HP A-WA2620E access point (AP) is inadequate. While investigating the report, you determine that the AP is functioning in MIMO 3x2 mode instead of MIMO 3x3 as desired. What is one possible cause of this problem?
- A. The AP is powered using 802.3af PoE.
- B. The AP is configured to use a 40Mhz channel bandwidth.
- C. The AP is not implementing the local switching feature.
- D. The AP is powered using 802.3at PoE.

Answer: A

# **Trying our product!**

- ★ 100% Guaranteed Success
- ★ 100% Money Back Guarantee
- ★ 365 Days Free Update
- ★ Instant Download After Purchase
- ★ 24x7 Customer Support
- ★ Average 99.9% Success Rate
- ★ More than 69,000 Satisfied Customers Worldwide
- ★ Multi-Platform capabilities Windows, Mac, Android, iPhone, iPod, iPad, Kindle

# **Need Help**

Please provide as much detail as possible so we can best assist you.

To update a previously submitted ticket:





## Guarantee & Policy | Privacy & Policy | Terms & Conditions

Any charges made through this site will appear as Global Simulators Limited.

All trademarks are the property of their respective owners.

Copyright © 2004-2014, All Rights Reserved.