

# NSE8<sup>Q&As</sup>

Fortinet Network Security Expert 8 Written (800)

### Pass Fortinet NSE8 Exam with 100% Guarantee

Free Download Real Questions & Answers PDF and VCE file from:

https://www.passapply.com/nse8.html

100% Passing Guarantee 100% Money Back Assurance

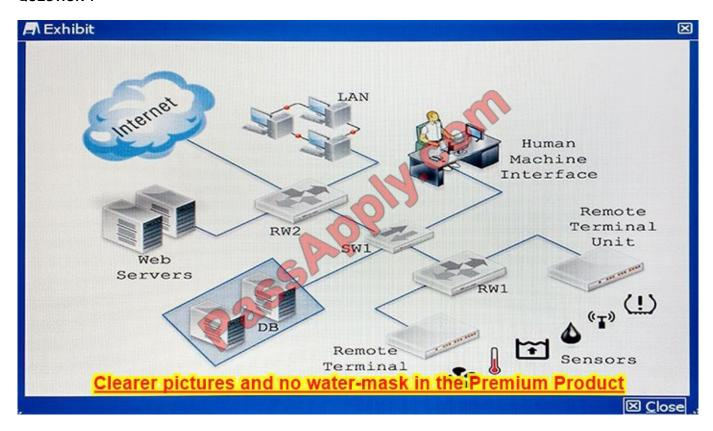
Following Questions and Answers are all new published by Fortinet
Official Exam Center

- Instant Download After Purchase
- 100% Money Back Guarantee
- 365 Days Free Update
- 800,000+ Satisfied Customers





#### **QUESTION 1**



How would you apply security to the network shown in the exhibit?

A. Replace RW1 with a ruggedized FortiGate and RW2 with a normal FortiGate. Enable industrial category on the application control. Place a FortiGate to secure Web servers. Configure IPsec to secure sensors data. Place a ruggedized FortiAP to provide Wi-Fi to the sensors.

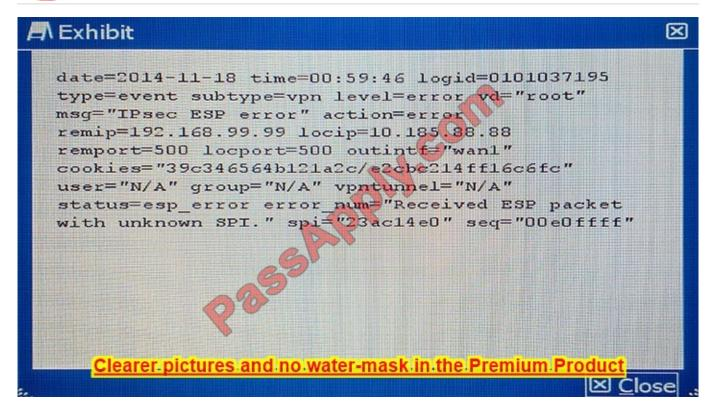
- B. Replace RW1 with a normal FortiGate and RW2 with a ruggedized FortiGate. Enable industrial category on the application control. Place a FortiGate to secure Web servers. Configure IPsec to secure sensors data. Place a FortiAP to provide Wi-Fi to the sensors.
- C. Replace RW1 with a normal FortiGate and RW2 with a ruggedized FortiGate. Enable industrial category on the Web filter. Place a FortiWeb to secure Web servers. Configure IPsec to secure sensors data. Place a ruggedized FortiAP to provide Wi-Fi to the sensors.
- D. Replace RW1 with a normal FortiGate and RW2 with a ruggedized FortiGate. Enable industrial category on the application control. Place a FortiWeb to secure Web servers. Configure IPsec to secure sensors data. Place a ruggedized FortiAP to provide Wi-Fi to the sensors.

Correct Answer: D

#### **QUESTION 2**

Referring to the exhibit, which statement is true?

#### https://www.passapply.com/nse8.html 2023 Latest passapply NSE8 PDF and VCE dumps Download



- A. The packet failed the HMAC validation.
- B. The packet did not match any of the local IPsec SAs.
- C. The packet was protected with an unsupported encryption algorithm.
- D. The IPsec negotiation failed because the SPI was unknown.

Correct Answer: A

Explanation: http://kb.fortinet.com/kb/viewContent.do?externalId=FD33101

#### **QUESTION 3**

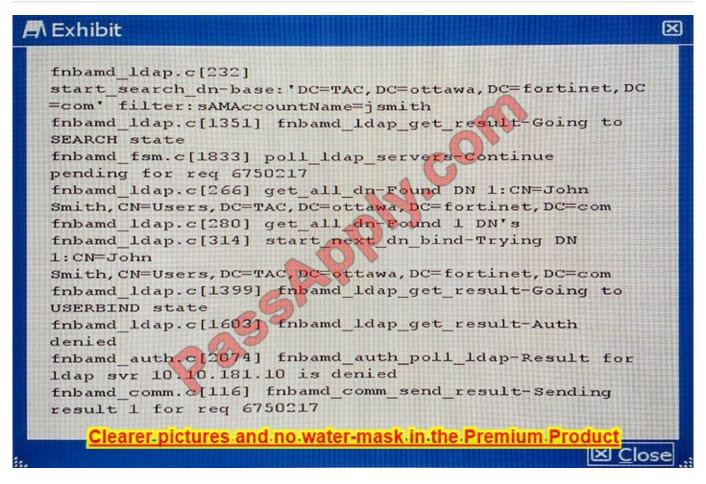
A customer is authenticating users using a FortiGate and an external LDAP server. The LDAP user, John Smith, cannot authenticate. The administrator runs the debug command diagnose debug application fnbamd 255 while John Smith

attempts the authentication:

Based on the output shown in the exhibit, what is causing the problem?

#### https://www.passapply.com/nse8.html

2023 Latest passapply NSE8 PDF and VCE dumps Download



- A. The LDAP administrator password in the FortiGate configuration is incorrect.
- B. The user, John Smith, does have an account in the LDAP server.
- C. The user, John Smith, does not belong to any allowed user group.
- D. The user, John Smith, is using an incorrect password.

Correct Answer: A

Fortigate not binded with LDAP server because of failed authentication. Reference: http://kb.fortinet.com/kb/documentLink.do?externalID=FD31886

#### **QUESTION 4**

You notice that your FortiGate\\'s memory usage is very high and that the unit\\'s performance is adversely affected. You want to reduce memory usage. Which three commands would meet this requirement? (Choose three.)



- config system fortiguard set webfilter-cache-ttl 500 set antispam-cache-ttl 500 end
- B. config ips global set algorithm low end
- C. config system dns set dns-cache-limit 10000 end
- D. config system session-ttl set default 7200 end
- E config system global set tcp-halfclose-timer 10 set udp-idle-timer 90 res and no water-mask in the Premium Product erici

A. B. C. D. E.

Correct Answer: ADE

#### **QUESTION 5**

You are managing a FortiAnalyzer appliance. After an upgrade, you notice that the unit no longer displays historical logs, reports do not produce any data, and FortiView summary views are empty. However, you notice that the unit is receiving

logs on the dashboard widgets.

Which step resolves this problem?

- A. Execute the CLI command exec sql-local rebuild-db.
- B. Execute the CLI command diag sql remove hcache.
- C. Execute the CLI command exec sql-local reinsert-logs.
- D. Restore the unit settings from a previous backup.



# https://www.passapply.com/nse8.html 2023 Latest passapply NSE8 PDF and VCE dumps Download

Correct Answer: A

NSE8 VCE Dumps

**NSE8 Practice Test** 

**NSE8 Braindumps** 



To Read the Whole Q&As, please purchase the Complete Version from Our website.

## Try our product!

100% Guaranteed Success

100% Money Back Guarantee

365 Days Free Update

**Instant Download After Purchase** 

24x7 Customer Support

Average 99.9% Success Rate

More than 800,000 Satisfied Customers Worldwide

Multi-Platform capabilities - Windows, Mac, Android, iPhone, iPod, iPad, Kindle

We provide exam PDF and VCE of Cisco, Microsoft, IBM, CompTIA, Oracle and other IT Certifications. You can view Vendor list of All Certification Exams offered:

https://www.passapply.com/allproducts

### **Need Help**

Please provide as much detail as possible so we can best assist you. To update a previously submitted ticket:





Any charges made through this site will appear as Global Simulators Limited.

All trademarks are the property of their respective owners.

Copyright © passapply, All Rights Reserved.