

MB-200^{Q&As}

Microsoft Power Platform + Dynamics 365 Core

Pass Microsoft MB-200 Exam with 100% Guarantee

Free Download Real Questions & Answers PDF and VCE file from:

https://www.passapply.com/mb-200.html

100% Passing Guarantee 100% Money Back Assurance

Following Questions and Answers are all new published by Microsoft
Official Exam Center

- Instant Download After Purchase
- 100% Money Back Guarantee
- 365 Days Free Update
- 800,000+ Satisfied Customers



VCE & PDF PassApply.com

https://www.passapply.com/mb-200.html

2021 Latest passapply MB-200 PDF and VCE dumps Download

QUESTION 1

You are a Dynamics 365 for Customer Service system administrator.

The sales team must be able to take photos and record audio notes for use in Dynamics 365.

You need to integrate Dynamics 365 with Microsoft OneNote.

What should you do first?

- A. Enable Microsoft Office 365 Groups.
- B. Configure security privileges.
- C. Enable Microsoft OneDrive for Business.
- D. Enable server-based Microsoft SharePoint integration.

Correct Answer: D

References: https://docs.microsoft.com/en-us/dynamics365/customer-engagement/admin/set-up-onenote-integration-in-dynamics-365

QUESTION 2

You are a Dynamics 365 administrator. An Excel template with a pivot table is created for opportunities by a manager. When a salesperson opens the Excel template in the My Opportunities view, they observe the following issues:

The salesperson can view information for all salespeople.

The salesperson does not see their current data.

You need ensure the salesperson can only see their information.

Which Excel PivotTable attributes should you use? To answer, drag the appropriate attributes to the correct settings. Each attribute may be used once, more than once, or not at all. You may need to drag the split bar between panes or scroll to view content.

NOTE: Each correct selection is worth one point.

Select and Place:

Pivot table attributes	Answer Area	
Save source data with file is unchecked.	Requirement	Pivot table attribute
Refresh data when opening file is unchecked.	Ensure the template does not open with data beyond their access level.	
Refresh data when opening file is checked.	Ensure the template displays the user's	
Save source data with file is checked.	current data.	

Correct Answer:



2021 Latest passapply MB-200 PDF and VCE dumps Download

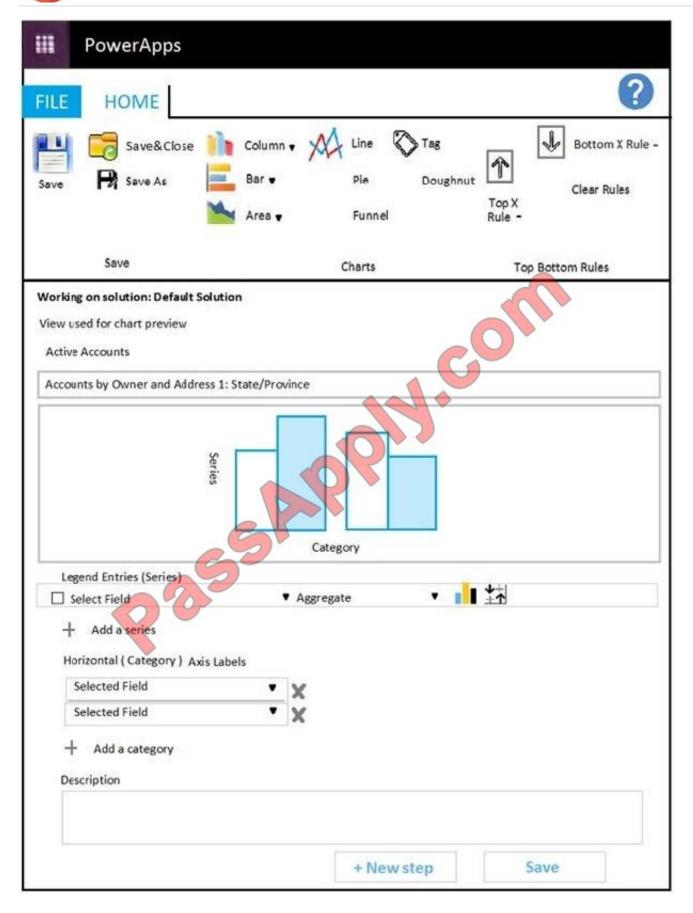
Pivot table attributes	Answer Area	
	Requirement	Pivot table attribute
Refresh data when opening file is unchecked.	Ensure the template does not open with data beyond their access level.	Save source data with file is unchecked.
Save source data with file is checked.	Ensure the template displays the user's current data.	Refresh data when opening file is checked.

QUESTION 3

You need to create a system chart for the Account entity.

The chart must display a count of accounts grouped by owner and then display the accounts by Address 1: State/Province for each owner. You begin to configure chart options as shown in the image below.

2021 Latest passapply MB-200 PDF and VCE dumps Download



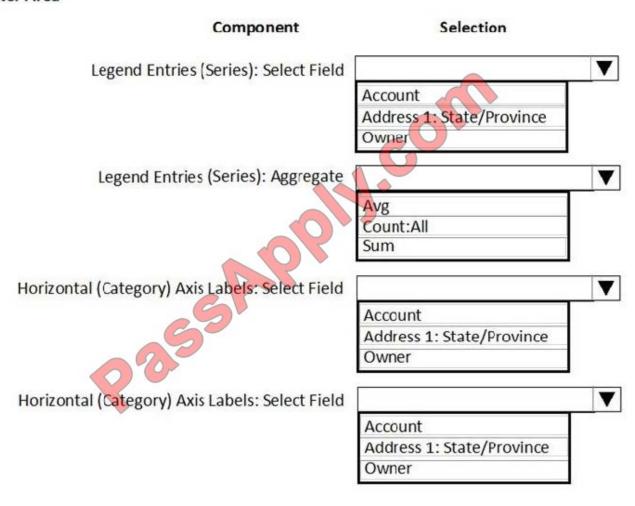
How should you complete the configuration? To answer, select the appropriate options in the answer area.

2021 Latest passapply MB-200 PDF and VCE dumps Download

NOTE: Each correct selection is worth one point. The chart must display a count of accounts grouped by owner, and then display the accounts by State/Province for each owner.

Hot Area:

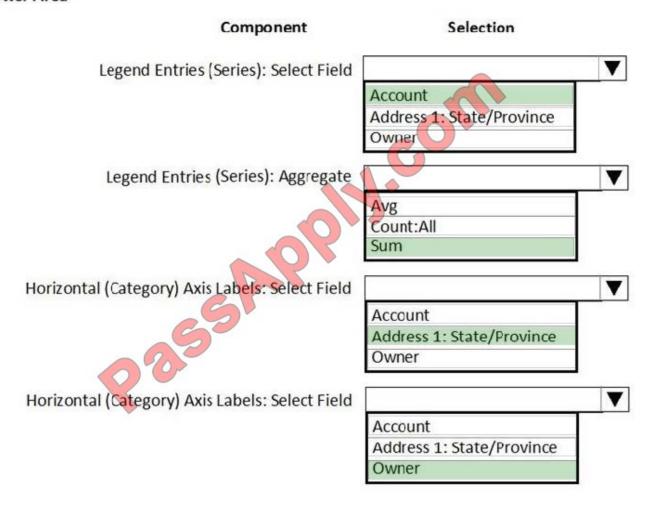
Answer Area



Correct Answer:

2021 Latest passapply MB-200 PDF and VCE dumps Download

Answer Area



QUESTION 4

You manage a Dynamics 365 for Customer Service instance. You need to add Voice of the Customer to the instance. What should you do?

- A. Sign in to the Sandbox instance. Create the solution with Voice of the Customer entities, test Voice of the Customer, and then import the solution into the production instance.
- B. Select the Application tab in the Dynamics 365 admin center. Configure Voice of the Customer.
- C. Download Voice of the Customer from the Microsoft website. Import the solution into the Dynamics 365 instance.
- D. Search AppSource for Voice of the Customer. Import the solution.
- E. Add the correct role to each user to allow them to use the Voice of the Customer solution.

Correct Answer: B

References: https://docs.microsoft.com/en-us/dynamics365/customer-engagement/voice-of-customer/install-solution

https://www.passapply.com/mb-200.html 2021 Latest passapply MB-200 PDF and VCE dumps Download

QUESTION 5

You are a Dynamics 365 for Customer Service system administrator.

Your organization does not permit the use of custom code for solutions.

You need to create a view that can be viewed by all users in an organization.

Where should you create the view?

- A. Templates area
- B. System Settings
- C. App Designer
- D. Advanced Find

Correct Answer: C

References: https://docs.microsoft.com/en-us/dynamics365/customer-engagement/customize/create-edit-views-app-designer

MB-200 PDF Dumps

MB-200 Practice Test

MB-200 Study Guide



To Read the Whole Q&As, please purchase the Complete Version from Our website.

Try our product!

100% Guaranteed Success

100% Money Back Guarantee

365 Days Free Update

Instant Download After Purchase

24x7 Customer Support

Average 99.9% Success Rate

More than 800,000 Satisfied Customers Worldwide

Multi-Platform capabilities - Windows, Mac, Android, iPhone, iPod, iPad, Kindle

We provide exam PDF and VCE of Cisco, Microsoft, IBM, CompTIA, Oracle and other IT Certifications. You can view Vendor list of All Certification Exams offered:

https://www.passapply.com/allproducts

Need Help

Please provide as much detail as possible so we can best assist you. To update a previously submitted ticket:





Any charges made through this site will appear as Global Simulators Limited.

All trademarks are the property of their respective owners.

Copyright © passapply, All Rights Reserved.