

HPE6-A15^{Q&As}

Aruba Certified Clearpass Professional 6.5

Pass HP HPE6-A15 Exam with 100% Guarantee

Free Download Real Questions & Answers PDF and VCE file from:

https://www.passapply.com/hpe6-a15.html

100% Passing Guarantee 100% Money Back Assurance

Following Questions and Answers are all new published by HP Official Exam Center

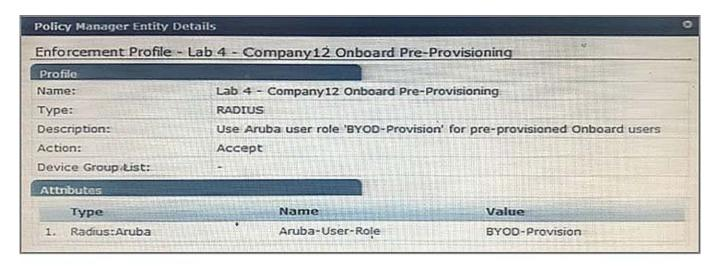
- Instant Download After Purchase
- 100% Money Back Guarantee
- 365 Days Free Update
- 800,000+ Satisfied Customers

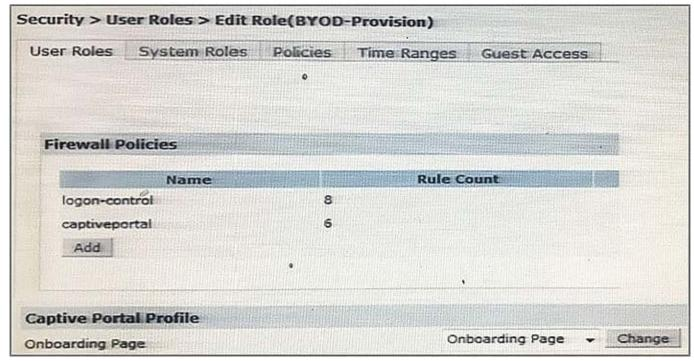




QUESTION 1

Refer to the exhibit.





Based on the ClearPass and Aruba Controller configuration settings for Onboarding shown, which statement accurately describes an employee\\'s new personal device connecting to the Onboarding network? (Select two.)

- A. Post-Onboarding, the device will be assigned the BYOD-Provision firewall role in the Aruba Controller.
- B. Pre-Onboarding, the device will be redirected to the `Onboarding Page\\' Captive Portal.
- C. The BYOD-Provision role is a ClearPass internal role and exists in ClearPass.
- D. The device will not be redirected to any Onboarding page.
- E. Pre-Onboarding, the device will be assigned the BYOD-Provision firewall role in the Aruba Controller.

https://www.passapply.com/hpe6-a15.html 2024 Latest passapply HPE6-A15 PDF and VCE dumps Download

Correct Answer: BE

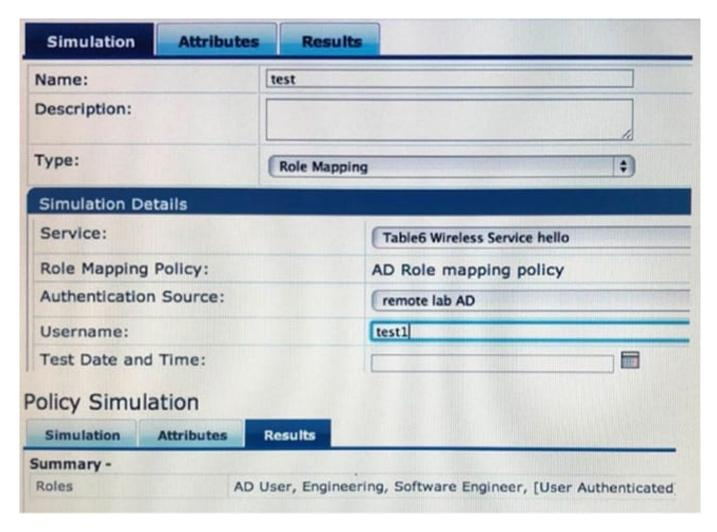
You can pre-provision with the Aruba controller firewall role of BYOD-Provision.

From the Firewall policies part of the exhibit, we see that the onboarding page is set to captive portal.

References: https://community.arubanetworks.com/t5/Security/CP-OnBoard-not-redirecting-to-portal-on-single-SSID/td-p/284506

QUESTION 2

Refer to the exhibit.



Which statement accurately reflects the status of the Policy Simulation test figure shown?

- A. The test verifies that a client with username test1 can authenticate using EAP-PEAP.
- B. Role mapping simulation verifies if the remote lab AD has the ClearPass server certificate.
- C. Role mapping simulation verifies that the client certificate is valid during EAP-TLS authentication.
- D. The simulation test result shows the firewall roles assigned to the client by the Aruba Controller.

https://www.passapply.com/hpe6-a15.html

2024 Latest passapply HPE6-A15 PDF and VCE dumps Download

E. The roles assigned in the results tab are based on rules matched in the AD Role Mapping Policy.

Correct Answer: E

QUESTION 3

Refer to the exhibit.



An administrator logs in to the Guest module in ClearPass and `Manage Accounts\\' displays as shown.

When a user with username donald@disney.com attempts to access the Web Login page, what will be the outcome?

- A. The user will be able to log in and authenticate successfully but will then be immediate disconnected.
- B. The user will be able to log in for the next 4.9. days, but then will no longer be able to log in.
- C. The user will not be able to log in and authenticate.
- D. The user will be able to log in and authenticate successfully, but will then get a quarantine role.
- E. The user will not be able to access the Web Login page.

Correct Answer: C

QUESTION 4

Why is a terminate session enforcement profile used during posture checks with 802.1x authentication?

- A. To send a RADIUS CoA message from the ClearPass server to the client
- B. To disconnect the user for 30 seconds when they are in an unhealthy posture state
- C. To blacklist the user when they are in an unhealthy posture state



https://www.passapply.com/hpe6-a15.html 2024 Latest passapply HPE6-A15 PDF and VCE dumps Download

- D. To force the user to re-authenticate and run through the service flow again
- E. To remediate the client applications and firewall do that updates can be installed

Correct Answer: A

QUESTION 5

Which component of a ClearPass Service is mandatory?

- A. Authorization Source
- B. Profiler
- C. Role Mapping Policy
- D. Enforcement
- E. Posture

Correct Answer: D

An enforcement policy is a way to organize enforcement profiles and apply them to users or Policy Manager roles. Based on the enforcement policy assigned to the role, enforcement profiles are applied to the service request.

HPE6-A15 PDF Dumps HPE6-A15 VCE Dumps HPE6-A15 Exam Questions