

98-383^{Q&As}

Introduction to Programming Using HTML and CSS

Pass Microsoft 98-383 Exam with 100% Guarantee

Free Download Real Questions & Answers PDF and VCE file from:

https://www.passapply.com/98-383.html

100% Passing Guarantee 100% Money Back Assurance

Following Questions and Answers are all new published by Microsoft
Official Exam Center

- Instant Download After Purchase
- 100% Money Back Guarantee
- 365 Days Free Update
- 800,000+ Satisfied Customers



2024 Latest passapply 98-383 PDF and VCE dumps Download

QUESTION 1

DRAG DROP

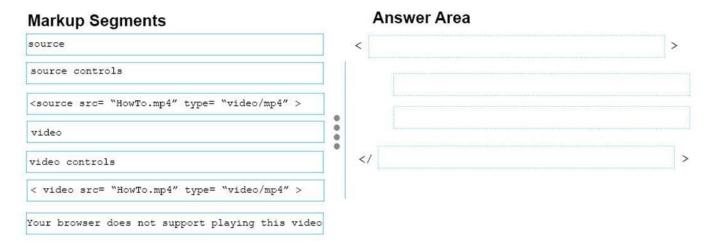
You are creating a web page that displays a How-To video. When accessing the video, the user must be able to play, pause, and seek. The file name of the video is HowTo.mp4, and exists in the same folder as the webpage.

If the user\\'s browser does not support HTML5, the page must display this message: Your browser does not support playing this video.

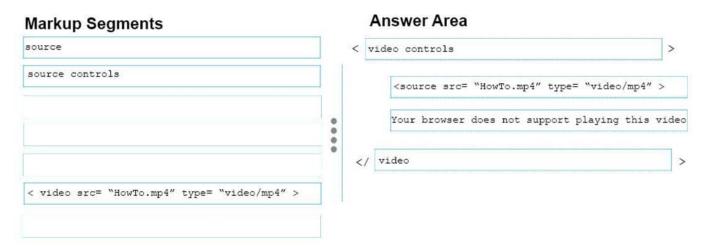
How should you construct the markup? To answer, drag the appropriate markup segments to the correct locations. Each markup segment may be used once, more than once, or not at all. You may need to drag the split bar between panes or

scroll to view content.

Select and Place:



Correct Answer:



References: https://www.w3schools.com/tags/tag_video.asp

2024 Latest passapply 98-383 PDF and VCE dumps Download

QUESTION 2

HOTSPOT

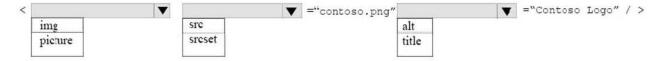
You are designing a webpage for your company. You want to display an image named contoso.png on the page. If the user\\'s Internet connection is slow, or if the user is visually impaired, you want the text Contoso Logo to be displayed or

read aloud.

How should you complete the markup? To answer, select the appropriate markup segments in the answer area.

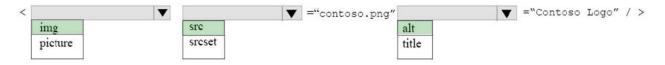
Hot Area:

Answer Area



Correct Answer:

Answer Area



References: https://www.w3schools.com/tags/default.asp

QUESTION 3

This question requires that you evaluate the underlined text to determine if it is correct.

You are reviewing a stylesheet created be a member of your team. The stylesheet includes a style that is defined as follows:

```
.product {
color: #000000;
background-color: #00FF00;
}
```

You apply the productBox style to a

The

will be displayed with white text on a green background.



2024 Latest passapply 98-383 PDF and VCE dumps Download

Review the underlined text. If it makes the statement correct, select "No change is needed." If the statement is incorrect, select the answer choice that makes the statement correct.

- A. No change is needed.
- B. white text on a red background.
- C. black text on a green background.
- D. black text on a blue background.

Correct Answer: C

References: https://www.w3schools.com/colors/colors_shades.asp

QUESTION 4

Analyze the following CSS for a webpage:

```
<!Doctype html>
<html>
     <head>
          <style>
             p {
                  background-color : blue;
               1
               .light {
                  background-color : yellow;
                }
                 .light p {
                    Background-color : green;
                 }
          </style>
  </head>
 <body>
     <div class= "light" style= "background-color:pink">
         This is some sample text
     </div>
   </body>
</html>
```

What is the resulting background color of the paragraph element?

- A. Pink
- B. Blue
- C. Yellow
- D. Green



2024 Latest passapply 98-383 PDF and VCE dumps Download

Correct Answer: A

References: https://www.w3schools.com/tags/tag_div.asp

QUESTION 5

DRAG DROP

You are creating a page on your personal website to display your family portrait. You need to make sure that browsers display the text Family Portrait before the photo is downloaded.

How should you complete the markup? To answer, drag the appropriate markup segment from the column on the left to its correct position on the right. Each markup segment may be used once, more than once, or not at all. You may need to

drag the split bar between panes or scroll to view content.

Select and Place:

HTML Segments			Answer area	l.	
img	picture	src	<	="portrait.png"	=<"Family Portrait">
href	alt	title			

Correct Answer:

HTML Segments		Answer area						
	picture		<	img	src	="portrait.png"	alt	=<"Family Portrait">
href		title						

References: https://www.w3schools.com/tags/tag_img.asp

98-383 PDF Dumps 98-383 VCE Dumps 98-383 Exam Questions