

98-383^{Q&As}

Introduction to Programming Using HTML and CSS

Pass Microsoft 98-383 Exam with 100% Guarantee

Free Download Real Questions & Answers PDF and VCE file from:

https://www.passapply.com/98-383.html

100% Passing Guarantee 100% Money Back Assurance

Following Questions and Answers are all new published by Microsoft
Official Exam Center

- Instant Download After Purchase
- 100% Money Back Guarantee
- 365 Days Free Update
- 800,000+ Satisfied Customers





QUESTION 1

HOTSPOT

The external stylesheet named mystyles.css contains the following three rules.

```
h1 { color : blue; }
h2 { color : purple; }
p { color : grey ;}
```

The head section of a webpage contains the following markup: The following elements appear within the body of the webpage:

For each of the following statements, select Yes if the statement is true. Otherwise, select No. NOTE: Each correct selection is worth one point

Hot Area:

https://www.passapply.com/98-383.html 2024 Latest passapply 98-383 PDF and VCE dumps Download

Answer Area	Yes	No
"Certificates will be awarded in June". Is displayed in grey.	0	0
"Coming soon!" is displayed in blue.	0	0
"Awards" is displayed in maroon".	0	0
"Rock climbing 101" is displayed in purple".	0	0
Correct Answer:		
Answer Area	Yes	No
Answer Area "Certificates will be awarded in June". Is displayed in grey.	Yes	No
	Yes	No
"Certificates will be awarded in June". Is displayed in grey.	Yes	No
"Certificates will be awarded in June". Is displayed in grey. "Coming soon!" is displayed in blue.	Yes	No

QUESTION 2

DRAG DROP

You are creating a simple HTML page that displays the text, Hello World. You must ensure that the markup is well-formed and conforms to industry best practices.

How should you construct the page? To answer, drag the appropriate HTML tags to the correct HTML tags to the correct HTML tag locations. Each tag may be used once, more than once, or not at all. You may need to drag the split bar

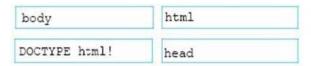
between panes or scroll to view content.

Select and Place:


https://www.passapply.com/98-383.html

2024 Latest passapply 98-383 PDF and VCE dumps Download

HTML Tags

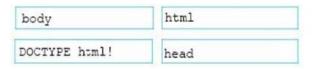


Answer area



Correct Answer:

HTML Tags



Answer area



References: https://www.w3schools.com/tags/tag_body.asp

QUESTION 3

HOTSPOT

For each of the following statements, select Yes if the statement is true. Otherwise, select No. NOTE: Each correct selection is worth one point.

Hot Area:

https://www.passapply.com/98-383.html 2024 Latest passapply 98-383 PDF and VCE dumps Download

Answer Area Yes No Line 03 will display next to Line 01. The image will display beneath the text on Line 03. Lines 05 and 06 display beneath the image. Correct Answer: Answer Area Yes No Line 03 will display next to Line 01.

You are creating an About Us webpage for Northwind Traders. You want to complete the CSS rule set to display the paragraph as shown in the following example:



QUESTION 4

DRAG DROP

You are designing a website for Margie\\'s Travel. The website uses external stylesheets.

You need to create a style that centers all h1 elements on the page.

Lines 05 and 06 display beneath the image.

How should you complete the code? To answer, drag the appropriate code segment to the correct location in the code. Each code segment may be used once, more than once or not at all. You may need to drag the split bar between panes

https://www.passapply.com/98-383.html

2024 Latest passapply 98-383 PDF and VCE dumps Download

or scroll to view content. text-align center h1 = : ; .h1

Select and Place:

Δ	n	0	14	/e	r	2	r	Δ	2
м	п	5	w	ľ		a	п	e	a

text-align	:	{		
center	;			
h1	.h1			
=				

Correct Answer:

Answer area

		h1	{	text-align	:	center	;	}
	.h1							
=								

References: https://www.w3schools.com/css/css_syntax.asp

QUESTION 5

This question requires that you evaluate the underlined text to determine if it is correct.

You are reviewing a stylesheet created be a member of your team. The stylesheet includes a style that is defined as follows:

```
.product {
color: #000000;
background-color: #00FF00;
}
```

You apply the productBox style to a

The

will be displayed with white text on a green background.

Review the underlined text. If it makes the statement correct, select "No change is needed." If the statement is incorrect, select the answer choice that makes the statement correct.

A. No change is needed.



https://www.passapply.com/98-383.html

2024 Latest passapply 98-383 PDF and VCE dumps Download

B. white text on a red background.

C. black text on a green background.

D. black text on a blue background.

Correct Answer: C

References: https://www.w3schools.com/colors/colors_shades.asp

Latest 98-383 Dumps

98-383 VCE Dumps

98-383 Practice Test